



Hawaii Coffee Association 28th Annual Conference

June 16, 2023

Introduction & Welcome

Sharon Hurd Chairperson, Board of Agriculture



Hawaii Department of Agriculture

Panel

Dr. Helmuth Rogg, Administrator, Plant Industry Division
 Greg Takeshima, Acting Branch Manager, Pesticides

Dr. Matthew Loke, Administrator, Agricultural Development Division
 Brendan Akamu, Business Development Program Manager, MDB

5. Dr. Leonard Obaldo, Administrator, Quality Assurance Division (QAD) Richard Cohen, Manager, Measurement Standards Branch

6. Randall DeAguiar, Commodities Marketing Specialist (Hawaii Island) Robert Coffey, Commodities Marketing Specialist (Maui)



Dr. Helmuth Rogg

Plant Industry Division Administrator

Plant Industry Division



CBB-CLR Pesticides Subsidy Program

	Fiscal Year	# Farms	Acreage	\$ for CBB	\$ for CLR	Total \$\$	\$\$ Remaining
	2016-17	246	2,289	\$144,244		\$144,244	\$865,756
	2017-18	177	2,453	\$157,175		\$157,175	\$708,581
ļ	2018-19	172	1,500	\$151,315		\$151,315	\$557,266
	2019-20	133	1,419	\$107,945		\$107,945	\$449,321
)	2020-21	104	1,190	\$82,236		\$82,236	\$367,085
	2021-22	101	1,071	\$63,399	\$33,282	\$96,681	\$271,167
	2022-23	105	1,662	\$71,788	\$83,950	\$155,783	\$108,475
	2023-24						
North I	TOTAL	331	11,584	\$778,102	\$117,232	\$895,334	



Guidelines to safely and legally impor new coffee varieties to Hawai'i

Regular Permit Application

Importer submits official import request to HDOA

- Administrative permit and 1 year quarantine
- Pro: Administrative process; no Board approval necessary; at least one year quarantine process
- Con: Limited quarantine space at HDOA; minimum 1 year quarantine

Expedited Permit Application

Importer submits official import request to HDOA If shortened quarantine requested add reasons If import of tissue culture from foreign through CONUS request will be reviewed by Board

Pro: one review process; compliance agreement with lab/nursery; expedited process; quarantine may be waived; TC plants go straight to field

: Initial review process may be 6 months



Greg Takeshima Acting Pesticides Program Manager

Pesticide Regulatory Updates



Special Local Needs, Emergency Exemptions, and EUI

Special Local Needs:

- Problad Verde; approved until April 2027
- Emergency Exemption:
 - Priaxor Xemium; approved until May 2024
- Experimental Use Permit (Exemption):
 - PBARC
 - CLR: Badge SC, Serenade, Double Nickel, CafeDak, Pure Crop, Priaxor Xemium, Alto, Approach, Abound, Aprovia, and Excalia.
 - IR4
 - CLR: Aprovia, Excalia, Funibiol Gold + Alto 100 SL
 - WeedsGF-3206



Pesticides Branch Staff

Education, Certification, and Licensing Supervisor: Adam Yamamoto, 808-973-9411 Registration Lead: Esther Reichert, 808-973-9415 Kauai: Vacant Oahu: Yeong (Han) Lau, 808-973-9424 Maui: Mitchell MacCluer, 808-873-3078 Big Island: Grant Kow, 808-974-4143

Enforcement

Kauai: Maileen Manuel, 808-241-7134 Oahu: Adam Williams, 808-973-9408, Jarren Dang, 808-973-9406 Maui: Lester Chin, 808-873-3557 Big Island: Michelle Higashi, 808-974-4149

Administration

Secretary: Tess Dagdagan, 808-973-9402 Manager: Greg Takeshima, 808-973-9404

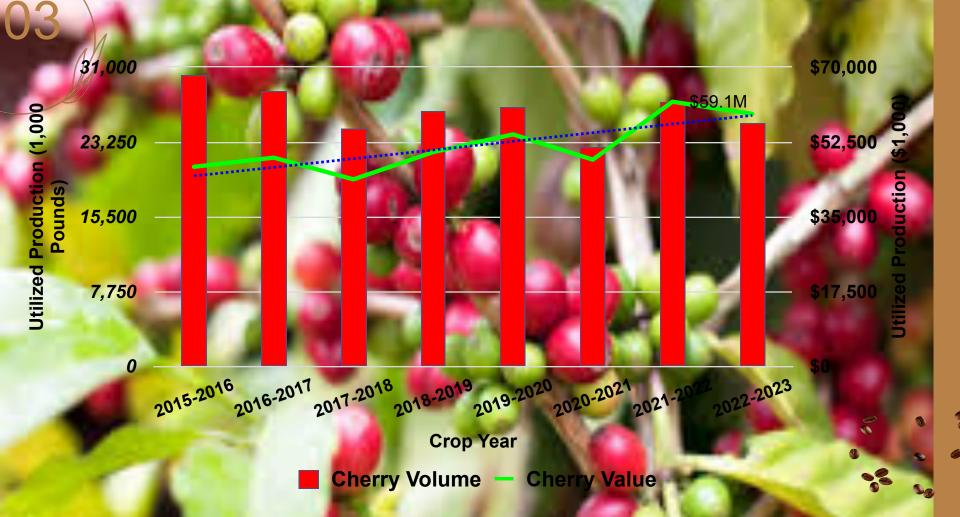


Administrator, Agricultural Development Division

Agricultural Development Division



Utilized Coffee Production, Hawaii 2016-2023







Select Coffee Production Metrics

Crop Year (cherry basis)	Bearing Acreage (acres)	Yield Per Acre (pounds)	Total Productio n (1,000 pounds)	Utilized Productio n (1,000 pounds)	Price Per Pound (dollars)	Value of Utilized Productio n (1,000 dollars)	Harvested - Not Sold (1,000 pounds)	Harvested - Not Sold (percent)
2022-202 3	7,000	3,670	25,690	25,150	2.35	59,103	540	2.1
2021-202 2	7,200	3,950	28,440	27,410	2.26	61,947	1,030	3.6
2020-202 1	6,800	3,510	23,870	22,715	2.13	48,383	1,155	4.8
2019-202 0	6,900	3,952	27,270	26,880	2.02	54,300	390	1.4
2018-201 9	7,100	3,845	27,300	26,400	1.90	50,160	900	3.3
2017-201 8	7,200	3,530	25,416	24,592	1.78	43,774	824	3.2
2016-201 7	7,000 Source: USDA-I		DA-NASS	28,571	1.71	48,856	689	2.4
2015-201 6	6,900	4,600	31,740	30,137	1.55	46,712	1,603	Department of Agriculture STATE OF HAWAII



Crop Year

2018-2019

019-2020

2020

Parchment Cherry Green

2017-2018

Source: USDA-NASS

2015-2016

2016-2017

7.5



2021-2022 2023-2023

Brendan Akamu Business Development Program Manager

Market Development Branch



Marketing Programs



Seal of Quality Branding Program

- Identifies genuine Hawaii-grown or Hawaii-made premium product
- Guarantee that products are entirely produced or grown in Hawa
- Minimal application feet

U4

Benefits include, Professional photography, Rack Cards, Social Media
 Promotion and promotion from HDOA Marketing Branch at events






Marketing Programs


Made in Hawaii with Aloha & Grown in Hawaii with Aloha

- Differentiate Hawaii products from products made elsewhere yet called "Made in Hawaii"
- Identifies products that are manufactured, processed or grown in Hawaii
- Protects the value of authentic Hawaii branded products
- Registration is FREE

04

1 year term with annual renewal







Marketing Programs

Juna ve Grow

SUSTAINABILITY

What We Fat

Grant Opportunit

Micro Brants for Food Security Program (VGFSP) Specialty Crop Block Grant Program (SCBGP)

Food Sustainability

de Show Opportunities

- GULFOOD (Dubai, February)
- FOODEX Japan (Japan, March)
- IFIA International Food Ingredients & Additives Expo (Japan, May
- National Restaurant Association Show (Chicago,
- Global Produce & Florel Show IFPA (USA, Octob



Administrator, Quality Assurance Division (OAD)

Coffee Grading and Labeling



Dr. Leo Obaldo Quality Assurance Division Administrator

Coffee Grading and Labeling

QAD STAFF:

Keith Otsuka, Acting Commodities Manager – Coffee Grading/Certification Program
Randall DeAguiar, ACMS IV – Grading/Certification Specialist (Hawaii Island)
Jasmine Leanio, ACA I – Grading/Certification Inspector (Hawaii Island)
Robert Coffey, ACMS IV – Grading/Certification Specialist (Maui)
Eugene Librando, ACA I – Grading/Certification Inspector (Kauai)
Richard Cohen, Measurement Standards Manager – Coffee Packaging/Labeling Section
James Klyman, MSI V – Packaging/Labeling Inspector (Hawaii Island)



Coffee Grading and Labeling

COFFEE GRADING

•Voluntary Service: 400 Requests, Turnaround: 24-72 hours, Standards: 50 Grades



GRADE STANDARDS: https://hdoa.hawaii.gov/qad/files/2020/07/2020-Coffee-HAR-143-SumnReconstructionance-back-to-15-eff-July1.pdf



Coffee Grading and Labeling

COFFEE LABELING

Act 222, SLH 2022 – DOA conduct study to assess economic impact on local coffee farmers and local coffee industry from potential changes to coffee labeling requirements under HRS 486-120.6

Scope of Work – Meet Coffee Industry
RFP – Select Consultant
Contract – Encumber Funds
Study – June-December 2023
Report – 2024 Legislature

QAD CAPABILITY

•Rebuild Packaging & Labeling: inspection/enforcement •Fingerprint Technology: verify origin, enforce labeling laws



Randal De Agua Secolar Commodities Marketing Specialist (Hawaii Island) Robert Coffey Commodities Marketing Specialist (Maui

Green Coffee Grading Statistics



Green Coffee Grading Statistics

Certified Green Coffee Statewide:

2,304,114 lbs certified for grade this year (2022-2023) 3,308,288 lbs certified for grade last year (2021-2022)

- A decrease in 1,004,144 lbs or a 30% decrease in coffees graded.
- 99 percent of the total were grades Select, Prime and Hawaii No. 3. (82,000, 1,722,507, 473,938 = 2,278,945)
- 0.8 percent of the total were grades No. 1, Fancy and Extra Fancy (7,933, 5,150, 8,003 = 21,086)
- 0.2 percent of the total were grades Natural Prime and Mixed Natural Prime (3,560, 523 = 4,083)

Hawaii Island:

1,059,671 lbs inspected this year compared to 2,693,820 lbs last year. A decrease in 1,634,149 lbs or 61% decrease from previous year.

Of that, Prime grade or higher is 1,037,013 lbs.
Of this total, 2% were certified No. 1 or higher.
Coffee from outside the Kona region totaled 32,167 lbs.



Green Coffee Grading Statistics

Kauai, Maui, Molokai, Oahu Stats for 2022-2023

- Coffees from other than Hawaii Island inspected through our volunteer program totaled 1,244,443 lbs. Last year's total was 1,648,100 lbs. A decrease of 403,657 lbs or 25%.
- Of the total poundage, Prime grade or better is 793,163 lbs.

We have offices on Maui, Kauai, Oahu and in Captain Cook that are available to certify green coffees.

We currently have 225 farms that have utilized our coffee program. An increase of 12 new farms, this past year.





Xana Bana Bana

https://hdoa.hawaii.gov